



CRESTLINE TRUSS ARCH FABRIC SHELTER

Celina's Crestline Truss Arch Fabric Shelters are designed for commercial, industrial and agricultural use. Constructed using a unique fabric tension system with a galvanized frame and components, the Crestline offers protection from both high winds and snow loads. This shelter is the perfect solution for additional storage, workshop areas, job sites, carports, and animal protection. The versatile shelters come ready-to-assemble in a variety of styles, including single or double truss systems with arched or vertical sides, as well as container shelter set up to provide more storage.

Long Term Installation • Heavy-Duty Construction • Semi-Permanent Structure





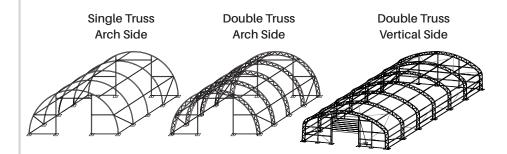
5373 State Route 29, Celina, Ohio 45822-9210 • Sales@Celina.com Celina.com • Youtube.com/CelinaTent • 419-586-3610 • 1-866-GET-TENT

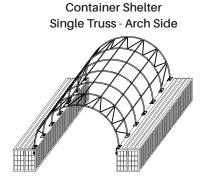


Overview:

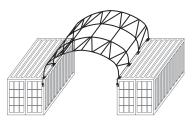
- Heavy duty galvanized steel frame & components
- Easy bolt together frame design
- Pre-drilled & cut truss frame easily assembles with minimal tools
- Wind brace support on corners
- Constructed with 18 oz. translucent, flame resistant, mold, mildew and UV resistant vinyl
- Mechanical roll-up track door with winch on double truss styles
- Heavy duty grommets on top & door(s)
- Dual tensioning system fastened with adjustable ratchet straps for a sleek, tight fit
- All fabric components feature heat-welded seam construction
- Wind release flaps for wind absorption
- Available in white only
- Multi steel crate shipment







Container Shelter Single Truss - Vertical Side





5373 State Route 29, Celina, Ohio 45822-9210 • Sales@Celina.com Celina.com • Youtube.com/CelinaTent • 419-586-3610 • 1-866-GET-TENT